

CARON® LONG AND LACY KNIT JACKET

CAK0129-007110M | March 8, 2021



MATERIALS

Caron® Simply Soft® (6 oz/170.1 g; 315 yds/288 m)

Sizes XS/S M L XL 2/3XL 4/5XL

Light Country Blue (9709) balls

Size U.S. 7 [4.5 mm] knitting needles or sizes needed to obtain gauge.





KNIT I SKILL LEVEL: INTERMEDIATE

ABBREVIATIONS

Alt = Alternate(ing)

Beg = Beginning

Cont = Continue(ity)

 $\mathbf{K} = Knit$

K2tog = Knit next 2 stitches

together

Pat = Pattern

Psso = Pass slipped stitch over

Rem = Remaining

Rep = Repeat

Rnd(s) = Round(s)

RS = Right side

SI st = Slip stitch

SI1 = Slip next stitch knitwise

Ssk = Slip next 2 stitches knitwise one at a time. Pass them back onto left-hand needle, then knit through back loops together

St(s) = Stitch(es)

WS = Wrong side

 $\mathbf{Yo} = \mathbf{Yarn} \ \mathbf{over}$

SIZES

To fit bust measurement

XS/S 28-34" [71-86.5 cm] 36-38" [91.5-96.5 cm]

40-42" [101.5-106.5 cm] 44-46" [112-117 cm]

2/3XL 48-54" [122-137 cm]

4/5XL 56-62 [142-157.5 cm]

Finished bust measurement

36" [91.5 cm] XS/S M 40" [101.5 cm] L 44" [112 cm] XL 48" [122 cm] 56" [142 cm] 2/3XL 4/5XL 64" [162.5 cm]

GAUGE

17 sts and 24 rows = 4'' [10 cm] in pat.

INSTRUCTIONS

The instructions are written for smallest size. If changes are necessary for larger sizes the instructions will be written thus (). Numbers for each size are shown *in the same color throughout the* pattern. When only one number is given in black, it applies to all sizes.

Note: Back, Fronts and Sleeves are worked from top edge down.



CARON® LONG AND LACY KNIT JACKET

CAK0129-007110M | March 8, 2021

BACK

Beg from top edge, cast on **79** (**79**-94-94-124-139) sts.

Proceed in Lace Pat A (multiple of 15 sts + 4) as follows:

K2tog. (K1. yo) twice. K1. ssk. K4. Rep from *, ending with K2 (selvedge sts).

2nd and alt rows: Purl.

3rd row: K2. *K3. K2tog. K1. yo. K3. yo. K1. ssk. K3. Rep from *, ending with K2.

5th row: K2. *K2. K2tog. K1. yo. K5. yo. K1. ssk. K2. Rep from *, ending with K2.

yo. K1. ssk. K1. Rep from *, ending with K2.

9th row: K2. *K4. K2tog. (K1. yo) twice. K1. ssk. K4. Rep from *, ending with K2.

11th row: K2. *K3. K2tog. K1. yo. K3. yo. K1. ssk. K3. Rep from *, ending with K2.

13th row: K2. *K2. K2tog. K1. yo. K5. **13th row:** K2. *K2. K2tog. K1. yo. K5. yo. K1. ssk. K2. Rep from *, ending with K2.

yo. K1. ssk. K1. Rep from *, ending with K2.

16th row: Purl

Rep last 16 rows for Lace Pat A 9 (9-9-9-9-10) times more.

Proceed in Lace Pat B as follows: 1st row: (RS). K2 (selvedge sts). *K4. 1st row: (RS). K2 (selvedge sts). *K4. K2tog. (K1. yo) twice. K1. ssk.

K4. Rep from *, ending with K2 (selvedae sts).

2nd and alt rows: Purl.

3rd row: K2. *K3. K2tog. K1. yo. K3. yo. K1. ssk. K3. Rep from *, ending with K2.

5th row: K2. *K2. K2tog. K1. yo. K5. yo. K1. ssk. K2. Rep from *, ending with K2.

7th row: K2. *K1. K2tog. K1. yo. K7. **7th row:** K2. *K1. K2tog. K1. yo. K2. K2tog. yo. K3. yo. K1. ssk. K1. Rep from *, ending with K2.

> **9th row:** K2. *K4. K2tog. (K1. yo) twice. K1. ssk. K4. Rep from * ending with K2.

11th row: K2. *K3. K2tog. K1. yo. K3. yo. K1. ssk. K3. Rep from *, ending with K2.

yo. K1. ssk. K2. Rep from *, ending with K2.

15th row: K2. *K1. K2tog. K1. yo. K7. **15th row:** K2. *K1. K2tog. K1. yo. K2. K2tog. yo. K3. yo. K1. ssk. K1. Rep from *, ending with K2.

17th row: K2. *K3. yo. K2tog. K1. yo. Proceed in Lace Pat B as follows: Sl1. K2tog. psso. yo. K1. ssk. yo. K3. Rep from *, ending with K2.

19th row: K2. *K4. yo. K2tog. ssk. yo. K1. ssk. yo. K4. Rep from *, ending with K2.

yo. K5. Rep from *, ending with K2. **23rd row:** K2. *K6. yo. Sl1. K2tog. psso. yo. K6. Rep from *, ending with K2.

24th row: Purl.

Knit 3 rows (garter st). Cast off knitwise (WS).

RIGHT FRONT

Beg from top edge, cast on 42 (57-57-57-72-87) sts.

Proceed in Lace Pat A as follows: 1st row: (RS). K2. Beg with 8th st of Lace Pat A (refer to chart), then cont working Lace Pat A to last 2 sts. K2. **Note**: This will make $2\frac{1}{2}$ reps of

2nd to 16th rows: Cont as established until 16 rows of Lace Pat A have been completed.

Lace Pat A across row.

Rep last 16 rows for Lace Pat A 9 (9-9-9-9-10) times more.

1st row: (RS). K2. Beg with st 8 of Lace Pat B (refer to chart on page 4), then cont working Lace Pat B to last 2 sts. K2. **Note**: This will make 2½ reps of Lace Pat B across row.

21st row: K2. *K5. yo. K2tog. K1. ssk. 2nd to 24th rows: Cont as established until 24 rows of Lace Pat B have been completed. Knit 3 rows (garter st). Cast off

knitwise (WS).

LEFT FRONT

Beg from top edge, cast on 42 (57-57-57-72-87) sts.

Proceed in Lace Pat A as follows: 1st row: (RS). K2. Work in Lace Pat A to last 10 sts, then work first 8 sts of Lace Pat A. K2. **Note**: This will make 2½ reps of Lace Pat A across row.

2nd to 16th rows: Cont as established until 16 rows of Lace Pat A have been completed. Rep last 16 rows for Lace Pat A 9 (9-9-9-9-10) times more.

Proceed in Lace Pat B as follows: 1st row: (RS). K2. Work in Lace Pat B across to last 10 sts, then work first 8 sts of Lace Pat B. K2. **Note**: This will make 2½ reps of Lace Pat B across row.



CARON[®] LONG AND LACY KNIT JACKET

CAK0129-007110M | March 8, 2021

2nd to 24th rows: Cont as established until 24 rows of Lace Pat B have been completed. Knit 3 rows (garter st). Cast off knitwise (WS).

SLEEVES

Beg with top edge, cast on **64** (**64**-**79-79-94**) sts.

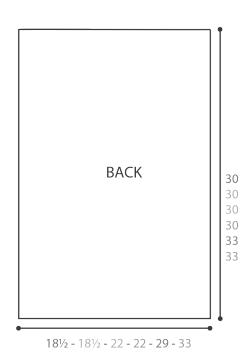
Work 1st to 16th rows of Lace Pat A as given for Back, maintaining 2 selvedge sts on each end of every row 6 (6-7-7-7-7) times, ending at 8th (8th-16th-16th-16th) row.

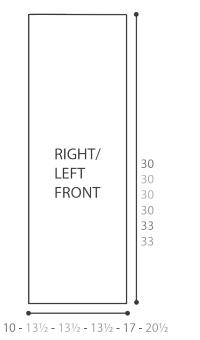
Work 1st to 24th rows of Lace Pat B as given for Back, maintaining 2 selvedge sts on each end of every row twice.

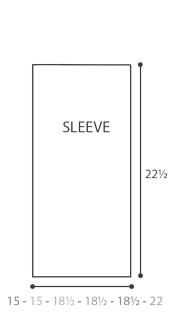
Knit 3 rows (garter st). Cast off knitwise (WS).

FINISHING

Sew shoulder seams. Sew Sleeves in place. Sew side and Sleeve seams.





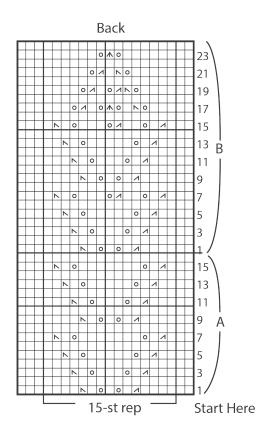


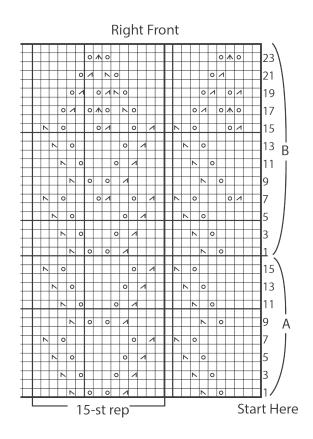


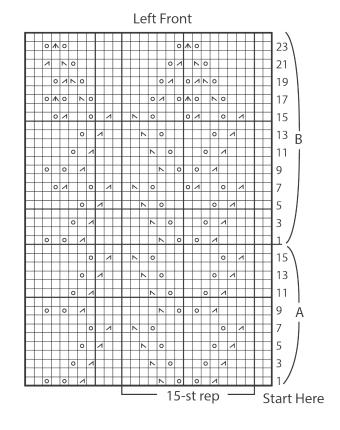


LONG AND LACY KNIT JACKET

CAK0129-007110M | March 8, 2021







Key

 \square = Knit on RS rows. Purl on WS rows.

 $\square = ssk$

 $\mathbb{A} = SI1$. K2tog. psso.

= yo